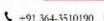
Office of the Project Director Community-based Forest Management and Livelihoods Improvement in Meghalaya

Shalom Building, 2nd Floor, Lower Lachumiere, Shillong—793001





Meghalaya Livelihood Improvement through Forest Enhancement



Meghalaya Basin Development Authority

Dated: Shillong, the 15...Jan, 2024



Japan International Cooperation Agency

No. MBDA/JICA/2023/12//4/56

meglife.mbda@gmail.com/jica.mbda@gmail.com

From

The Additional Project Director MegLIFE, MBDA, Shillong

To

The District Project Managers MegLIFE, MBDA

Subject: Guidelines for Construction of Half Moon Terraces in the 2023 plantation sites under MegLIFE Project

It has been decided to treat the 2023 plantation area of 2845 ha raised under MegLIFE Project with Halfmoon (Eye Brow) Terracing for soil and water conservation to ensure good survival of plantations.

2. Guidelines for construction of half-moon terrace and model cost estimate is attached at Annexure-1 and Annexure-2 for your reference and necessary action.

Enclo: As Stated

Gunanka DB, IFS) Joint Secretary to the Govt. of Meghalaya

Additional Project Director

MegLIFE, MBDA, Shillong

Copy to:

- 1. The Project Director, MegLIFE, MBDA, Main Secretariate Building, Shillong-for favour of kind information
- 2. The Block Project Managers, MegLIFE, MBDA
- Project Associates, MegLIFE, MBDA

-for necessary action

Technical Specialist, Project Management MegLIFE, MBDA, Shillong

Guidelines for Implementation

Eyebrows/half-moons are small, semi-circular and stone-faced/bamboo/log-faced structures that open in the direction of the run-off. They can be built on steep slopes, usually with a maximum preferred slope of 50 percent.

The steeper the gradient, the more the bunds have to be reinforced in the downward toe and the higher the downward toe section becomes.

These are constructed on the slope to retain soil and moisture in the plantation areas to ensure better survival. These are made around saplings planted.

Method of Construction

- Eyebrow terraces are usually built by scraping soil and stones together and putting them in place to form a ridge.
- The center of each pit functions as a great location for a tree/sapling.
- The catchment area (or the area of the micro catchment intervention, in this case the Eyebrow terraces) should always be larger than the cultivated area, in order to be able to collect sufficient water for the crops.
- The ratio between the catchment area and the cultivated area can vary between 2:1 and 10:1.
- For an eyebrow terrace intervention, if the cultivated area is 1-5 square meters, the catchment size should be at least 5-50 square meters.

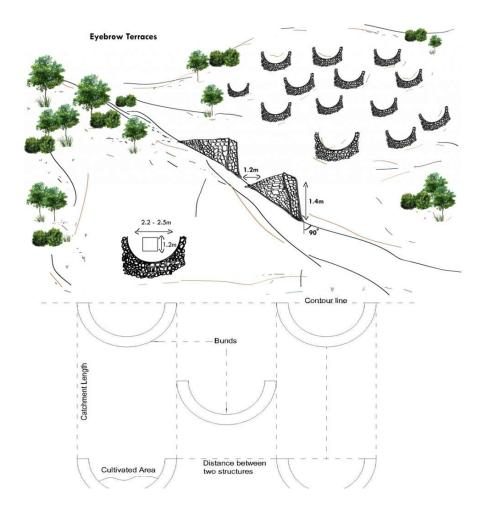
Three types of materials could be used to construct eyebrow or half-moon terraces depending on the availability of the materials in the Project Villages.

i) Bamboo, ii) Logs iii) Boulders

Process of construction with boulders-

The eyebrow can be complemented by boulders strips, in particular on slopes that are relatively even and not too steep (<50 degrees). They are built from coarse stones and boulders (see figure below). These stone strips will slow down run-off, intercept sediment and built-up soil layers. They will stretch over the width of the slopes, allowing water to filter through, as they are permeable. See Figure below for layout and design of stone stripes.







Gradient %	Stone ring diameter	Inner cross width	Backwall height	Reinforced backwall
30	30 cm	220 cm	70 cm	-
45	30 cm	180 cm	120 cm	10 cm
60	30 cm	140 cm	180 cm	20 cm

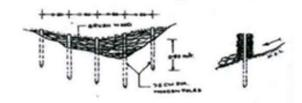
Gradient %	Distance between lines of eyebrow terraces (m)			
30	15-20			
45	10-15			
60	8-10			

Process of construction with Bamboo/logs-

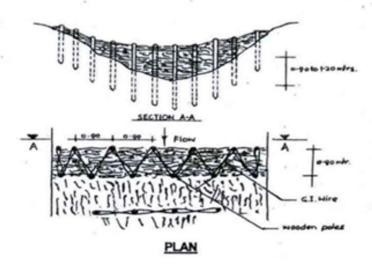
- Total No of poles 10
- Length of poles 6 Nos of 1.5 m; 4 Nos. of 1.0 m
- Diameter of poles for the vertical members: 8 to 10 cm.
- Interweaves Split the bamboo in 4 sections. Chord length= $\sqrt{2r}$ *r=7.1 cm
- The distance between interweaves 2.5 cm.
- The interweaves can be of the thinner part of the bamboo.
- Insert 0.30 m in earth. Before inserting in earth coat the bamboo with coal tar or used mobile oil. The inserted part may also be sprayed with neem oil to prevent attack by termites.
- The coated part should be upto 0.15 cm above the ground. Thus, in all 0.45 cm to be coated.
- Logs can also be used instead of Bamboos, but these logs should be from lopping (no trees should be cut down

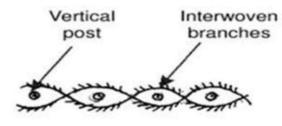


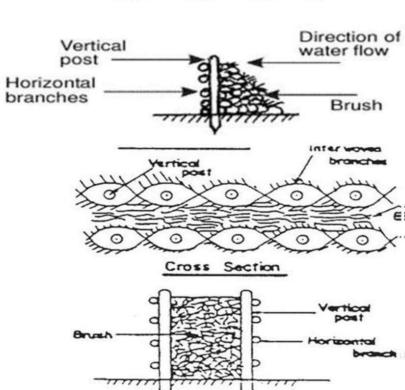
SINGLE ROW BRUSHWOOD



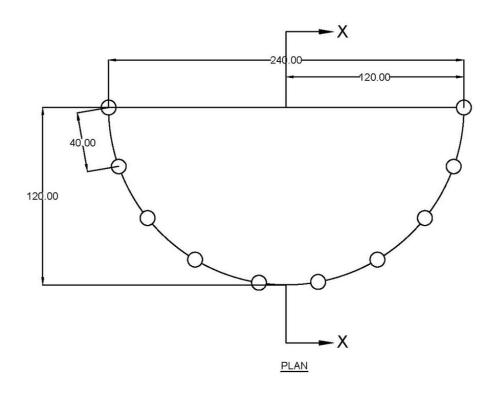
DOUBLE ROW BRUSHWOOD

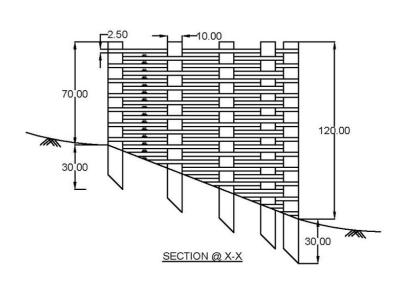






EYEBROW /HALFMOON TERRACE (BAMBOO)





GAP-2.50cm BAMBOO DIA-10cm ALL DIMENSION ARE IN CENTIMETER.

Estimation for Half-moon Terraces (10ha) using Bamboo/Logs

S.No.	Particulars	Quantity (Model 3)	Unit	Unit Rate	Total Cost (Model 3) (INR)
1	Distance between lines of Terraces	15	m	E .	=======================================
2	No of half moon terraces required for 10 ha Q/(V*f)	667	Nos.		
3	Length of half moon terrace bund L(m) = 22/7*radius(m); Diameter of terrace=2.5m	3.93	m		
4	No . of Poles required	10	Nos.	E 55	55
5	Length of bamboos required for poles	13	m		
6	No of interweaves	12	Nos.	8.	8
7	Length of bamboos required for interweave (Interweave of 4 m each/4)	12	m		
8	Total Length of Bamboos required in one half moon terrace	25	m		8
9	Cost of Bamboo (@Rs 3.00/m)		INR	3	75
10	Transportation/Cutting Charges of Bamboo (@ Rs. 0.10/m)		INR	0.10	3
11	Excavation for the Poles	0.024	cum	213	5
12	Labour Charges (1/4 day)		INR	381	95
13	Miscellaneous (Used Mobile Oil/Coaltar) @0.5% of expenses at S.No. 9,10,11,12		@0.5%		1
14	Construction of half moon terraces by manual means using bamboo for 10 ha		INR		119106
15	Per ha cost		INR	is 81	11911
16	Per terrace cost		INR		179

Estimation for Half-moon Terraces (10 ha) using Boulders

S.No.	Particulars	Quantity (Model 3)	Unit	Unit Rate	Total Cost (Model 3) (INR)
1	Volume of Half moon terrace bund V(cum) = 22/7*radius(m) * Average width (m) * Height (m) Diameter = 2.50 m, TW= 0.40m, BW=0.60m, Height = 0.5m	0.491	cum		
2	Distance between lines of Terraces	15	m		
3	No of half moon terraces required for 10 ha Q/(V*f)	667	Nos.		
4	Volume of terrrace work in 10 ha Length of Half moon terrace x Sectional area	327	cum		
5	Clearance of site - 19.24 (SOR-B)	2.75	sqm	2	3770
6	Loading and unloading rate /unit on the basis of SOR (1.1) (i&iii)		INR/cum	312.00	
7	Labour Charges		INR	381	24
8	Construction of half moon terraces by manual means		INR		118018
9	Total Cost (10 ha)		INR		121788
10	Per ha cost		INR		12179
11	Per terrace cost		INR		182.68